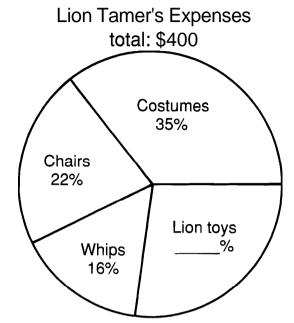
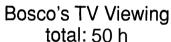
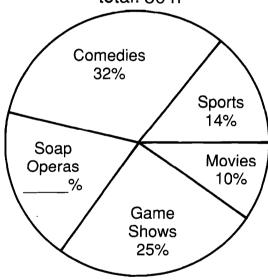
## Who Makes Rainwater Mix with Dirt?

Cross out the box containing each correct answer. When you finish, write the letters from the remaining boxes in the spaces at the bottom of the page.

- A lion tamer spent a total of \$400. The circle graph shows what percent was spent on each item. Find the amount spent on:
  - A. costumes; B. chairs; C. whips.
- 2 What percent of the total was spent on lion toys?
- (3) How much money was spent on lion toys?
- What percent was spent for chairs and whips combined?
- (5) How much money was spent for chairs and whips combined?
- 6 During the first week of summer vacation, Bosco spent 50 hours watching TV. Use the circle graph to find the amount of time he spent watching:
  - A. comedies; B. game shows; C. movies.
- 7 What percent of the total time was spent watching soap operas?
- 8 How much time did Bosco spend watching soap operas?
- 9 How much more time was spent watching sports than movies?
- What is always the sum of the percents in a circle graph?







TH	AT	MU	CH	ST	KI	DD	AL	OV	ER
19%	27%	3.5 h	100%	\$140	12.5 h	23%	\$152	9.5 h	\$112
NA	ME	AL	TU	RN	ON	CA	RE	ST	UP
\$144	16 h	\$88	11 h	2 h	\$108	5 h	50%	\$64	38%
Talaka.									